



CENTRAL HALL

Air Wall (red highlight below) & Columns (orange highlight below)










Air Wall (red highlight)










Columns (orange highlight) and Stairs (teal highlight) - Central Hall










Blockhouse (C4) and Columns




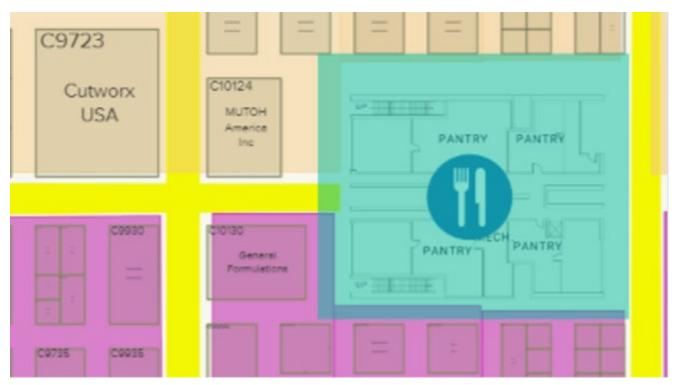






Blockhouse (teal highlight) – Central Hall










Central Hall - C1 columns (orange highlight) and air walls shown open (teal highlight)










Central Hall - C1 columns and air walls shown open









Stairs (teal highlight) between C1 & C3 (Air Walls will be open)










Stairs (teal highlight) between C1 & C3 (Air Walls will be open)










Ramp (teal highlight) Central Hall





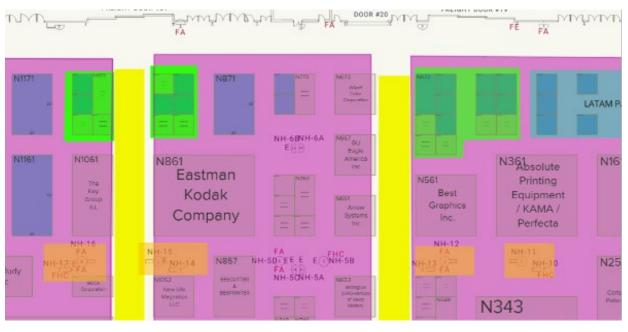




NORTH HALL

K-columns Orange highlight below







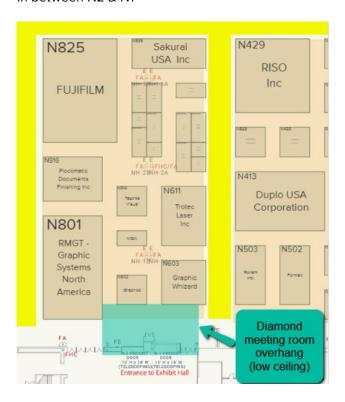


Diamond shaped meeting rooms (low ceiling) (teal highlight) cannot combine booths under these, no rigging (there are 2 in the North Hall)



Diamond Meeting rooms are on level 2 of the LVCC, but the overhang creates a low ceiling on the Expo Floor. Highlighted in teal below.

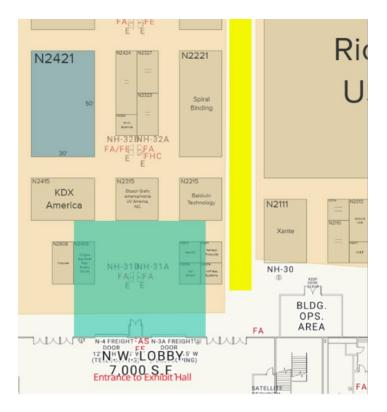
In between N2 & N1







In between N4 & N3




Another view of the Diamond meeting room overhang North Hall

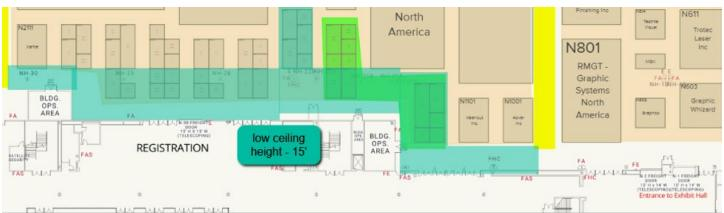






North Hall Overhang front of the hall










North Hall - middle of the hall columns









Soffit Areas - North Hall

(Island booths under soffits in North Hall with hanging signs will need more hanging points. Signs will need to be bridled). Highlighted in teal

