




Georgia World Congress Center PRINTING United Halls B, C and B/C Connector

FLOOR PLAN KEY

Note the exhibit hall is continuous space but we have broken down the following images to either B hall, C hall or B/C connector (center of the "U"). During move-in and move-out trucks drive directly through the Connector. The booths shaded in green will have limited set-up and tear-down time.

B HALL


Downtown hotel shuttles drop off on B-Hall Side and foot traffic from walkable downtown hotels Registration on the B Hall Side will be located a couple levels up in Reg Hall











Columns (purple highlight), main entrance roll up doors (red highlight) main aisles are shown in yellow and are 20' wide.


Billoga Bil	






B/C CONNECTOR

The connection between B and C halls to make this continuous exhibit space











Entire connector (gray highlight) columns (purple highlight), large freight doors (trucks drive through the connector to get to the loading docks) in red



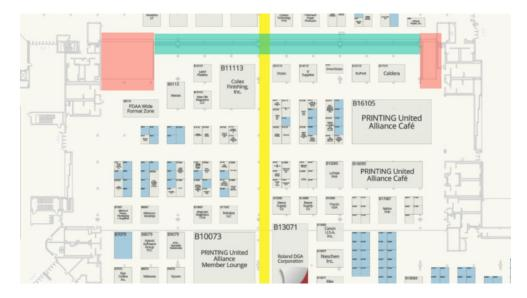











Ramps (red highlight) and Stairs (green highlight)














C HALL

Lobby (where one registration will be located, mid-town shuttles drop on C-Hall Side) -



Lobby highlighted in teal; entrances marked with main aisles in yellow

T T T T T T T T T T T T T T T T T T T		and the formation of th
	e e e e	
	Ration Tenerry Conversion	
	C107 Enduron 000 000	
	Future August 166	Amount Amount Cloiz Cliii M&R Printing M&R Printing M







C Hall columns highlighted in purple, main aisles in yellow, entrance roll up doors to hall in red







COLUMN SPECS

